

ARKANSAS DEPARTMENT OF HEALTH

Renee Mallory, RN, BSN Secretary of Health

Jennifer Dillaha, MD Director

Viral Respiratory Diseases Weekly Report 2024-2025

Week Ending Saturday 01/18/2025

Mike Cima, PhD State Epidemiologist

Austin Porter III, DrPH, MPH Deputy Chief Science Officer Deputy State Epidemiologist

Prepared by:

Haytham Safi, MD, MPH Epidemiology Supervisor Influenza Surveillance Coordinator <u>Haytham.Safi@Arkansas.gov</u> 501-661-2920

Reviewed by:

Lori Simmons, MS Branch Chief, Epidemiology

January 22, 2025

The Arkansas Department of Health (ADH) produces a Weekly Viral Respiratory Diseases Report for clinicians. The report provides information on Influenza, COVID-19 and Respiratory Syncytial Virus (RSV) activity in the state. The report also compares activities in Arkansas to the U.S. ADH receives reports of only a fraction of COVID-19 cases and flu cases since it only requires reports of flu hospitalizations, deaths, and outbreaks. RSV is not a reportable disease in Arkansas. Therefore, it is important to understand that the information in the weekly update is representative of the timing and location of activity, but it does not reflect the overall disease burden. It is presumed that there are many more people actually affected than the report shows. Clinicians and policymakers may find the report helpful in terms of communicating to colleagues and patients about the current status of viral respiratory diseases in the state and nationwide.

Report Key Points for Week 3:

- Arkansas reported "High" or 9 out of 13 for the Influenza-Like-Illness (ILI) activity level indicator determined by data reported to ILINet.
- Hospital Emergency Department visits reported through Syndromic Surveillance were at 6.60% for Influenza-Like-Illness (ILI), 2.69% for COVID-Like-Illness (CLI), and 1.01% for Respiratory Syncytial Virus (RSV).
- Outpatient visits for ILI reported through ILINet from the Sentinel Providers were at 4.63%.
- Arkansas Children's Hospitals and associated clinic locations in central and northwest Arkansas report RSV test positivity about 25%; Influenza started to show an increase in early December, currently below 10%.
- The average school absenteeism rate last week was 7.69% among public schools.
- Arkansas reported 15 influenza-related deaths this season, 80% of them were not vaccinated.
- Nationally, CDC estimates that there have been at least 12 million illnesses, 160,000 hospitalizations, and 6,600 deaths from flu so far this season.
- Arkansas reported 3 COVID-19-related deaths this week and a total of 512 deaths in 2024 and 10 since 01/01/2025. The weekly deaths reflect week reported or processed, not date of death.
- This flu season, 14 influenza outbreaks have been reported from nursing homes or other congregate setting institutions.
- Nationally, the proportion of deaths reported to the National Center for Health Statistics that were attributed to pneumonia, influenza and COVID-19 (PIC) was above the epidemic threshold this week.

You can report flu year-round and view the Viral Respiratory Disease Weekly Report during the influenza season at: <u>http://www.healthy.arkansas.gov/programs-services/topics/influenza</u>. You can also access the reporting website directly at: <u>https://FluReport.ADH.Arkansas.gov</u>.

2024-2025 Viral Respiratory Diseases Weekly Report (Week 3: 01/12/2025 – 01/18/2025)

Deaths Reported for Week 3*

- * Deaths reflect week reported not date of death.
 - Deaths from all causes: 848
 - Deaths due to Pneumonia: 80
 - Deaths due to Flu: 4
 - COVID-19 Related Deaths: 3

Cumulative Deaths

- Total Flu deaths since 09/29/24: 15
- Total COVID deaths in 2024: 512
- Total COVID deaths since 01/01/25: 10

New Hospital Admissions

- Flu Week ending 01/18/2025: 93
- COVID Week ending 01/18/2025: 76

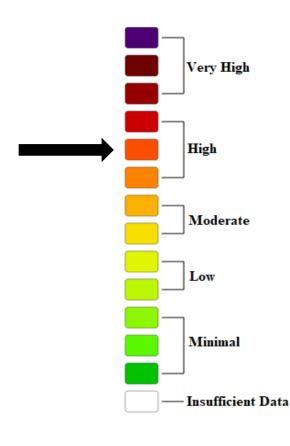
School Absenteeism*

Average daily absenteeism for all public schools during this reporting week.

Week Ending: 01/18/2025

- Percent Absent: 7.69
- Previous Week: 7.95

Weekly Arkansas ILI Intensity Level Reported by Sentinel Providers



Lab Confirmed Influenza Cases

Reported flu cases reflect only a portion of the actual numbers of flu cases in the state.

Tests	Week 3	Cumulative Cases Since 09/29/2024
Flu A+	579	2,658
Flu B+	30	589
Flu A and B	2	64
Flu B/Victoria	0	0
Flu B/ Yamagata	0	0
Flu A, H1N1+	23	80
Flu A, H3+	29	89
Unsubtypeable	0	0
Total	663	3,480

Influenza Reported Hospitalization and Death Cumulative Cases Since 09/29/2024

Age Groups	Hospitalized	Deaths
0-4 yr.	6	0
5-17 yr.	4	0
18-24 yr.	8	0
25-44 yr.	23	1
45-64 yr.	95	2
>= 65 yr.	203	12
Unknown	0	0
Total	339	15

ER Visits (Syndromic Surveillance)

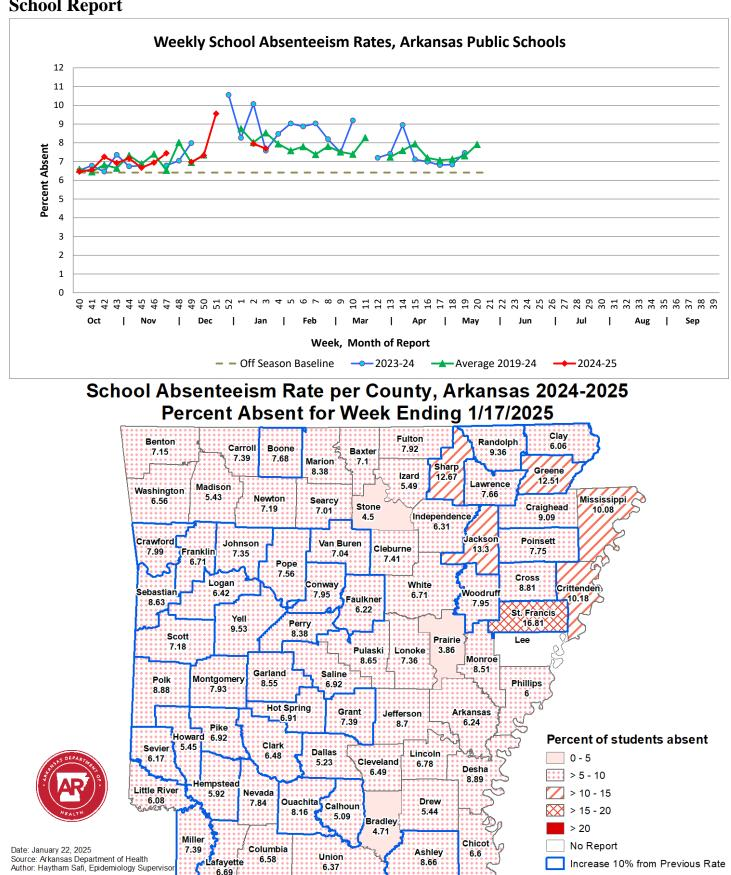
Week Ending: 01/18/2025:

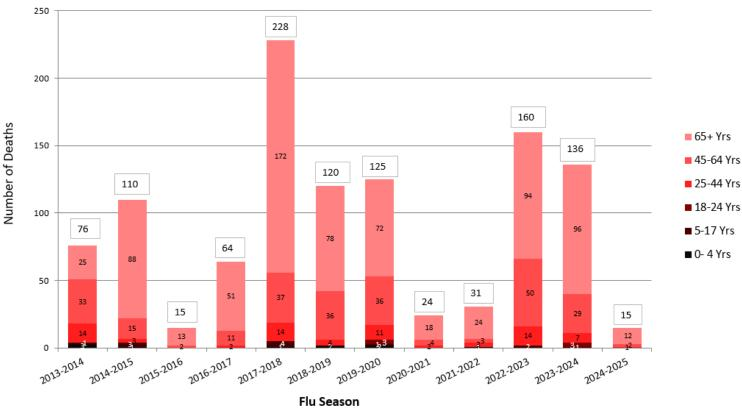
- Total (% of Visits)
- Total ER Visits: 6,422
- Visits with ILI: 424 (6.60%)
- Visits with CLI: 173(2.69%)
- Visits with RSV: 65 (1.01%)

Previous Week:

- Total (% of Visits)
- Total ER Visits: 9,506
- Visits with ILI: 549 (5.78%)
- Visits with CLI: 211 (2.22%)
- Visits with RSV: 124 (1.30%)

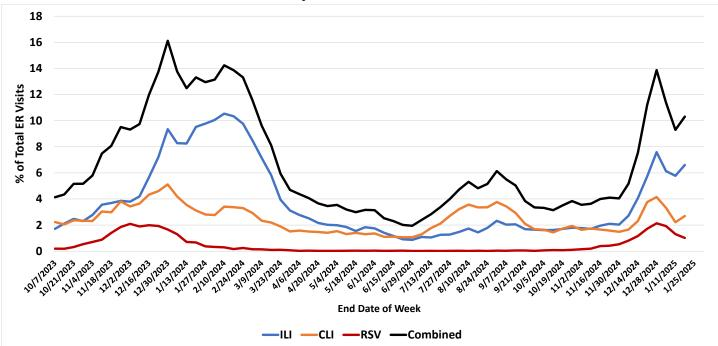
School Report

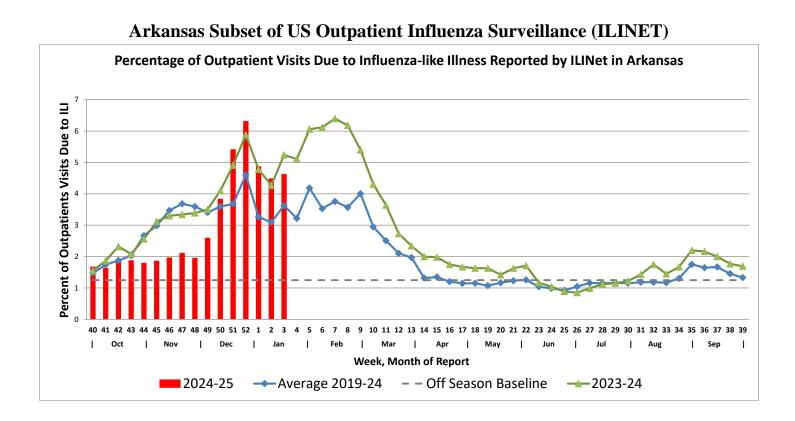




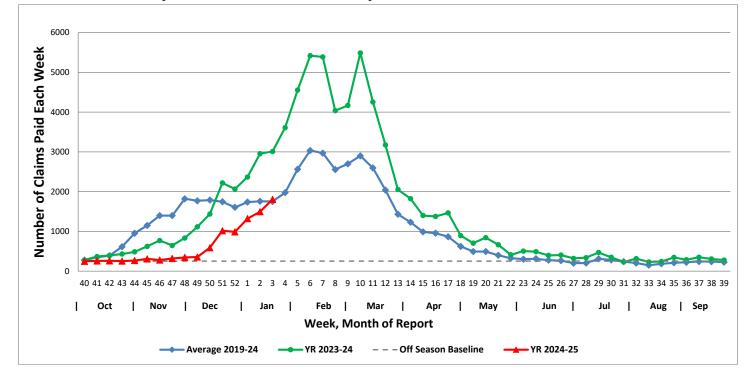
Influenza Mortality by Age Group, Arkansas 2013-2025 (Provisional) Report Updated: 01/22/2025

Emergency Department Visits for ILI, CLI and RSV, Arkansas Data Downloaded from NSSP (Syndromic Surveillance)



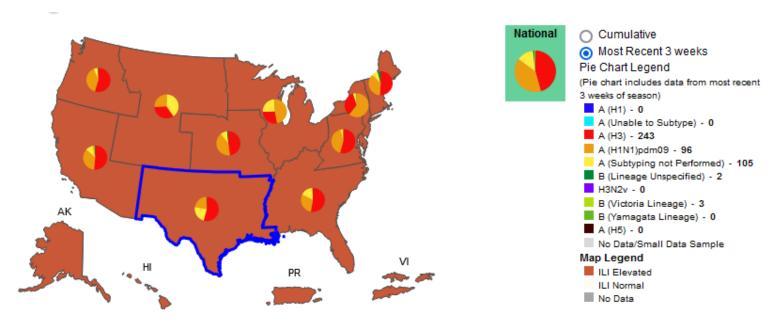


Weekly Influenza Claims Paid by Medicaid and BCBS of Arkansas



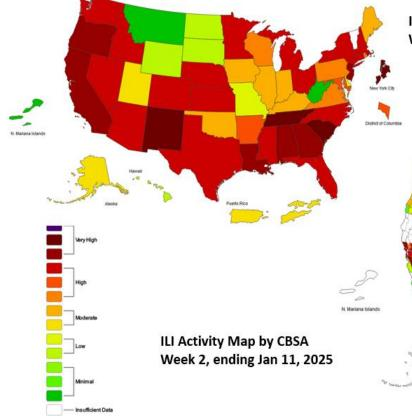
Influenza Positive Tests Reported to CDC and ILI Activity, by HHS Region Public Health Labs, Week Ending Jan 11, 2025

Values in legend are for the highlighted HHS region (Region 6) for the most recent 3 weeks.



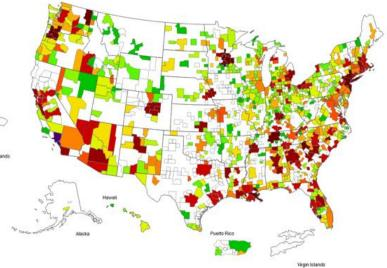
Data Source: CDC, ILINet

Influenza-Like-Illness Activity Level Indicator Determined by Data Reported to ILINet



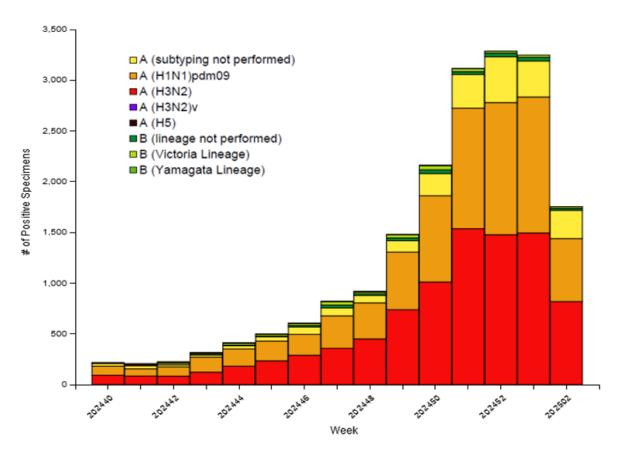
ILI Activity Map by Jurisdiction Week 2, ending Jan 11, 2025

> This system monitors visits for ILI (fever and cough or sore throat), not laboratory confirmed influenza and may capture patient visits due to other respiratory pathogens that cause similar symptoms.

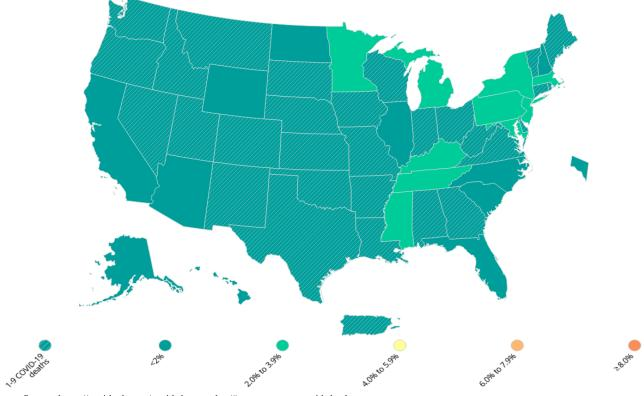


Data Source: CDC, ILINet

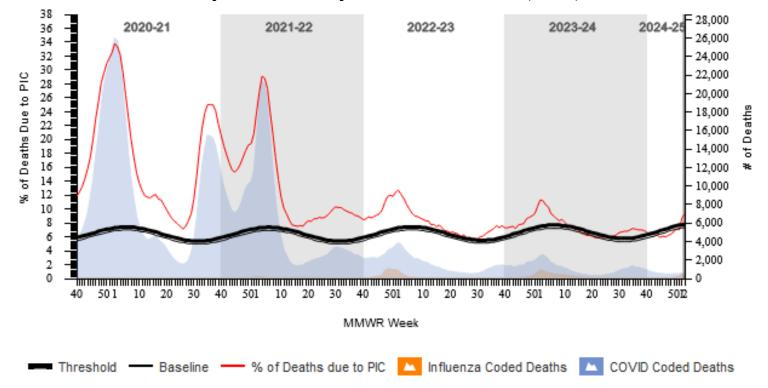
Influenza Positive Tests Reported to CDC by U.S. Public Health Laboratories, National Summary, 2024-2025 Season, week ending Jannuary 11, 2025



Percentage of Provisional Deaths Due to COVID-19 in the Past Week, by State/Territory – United States

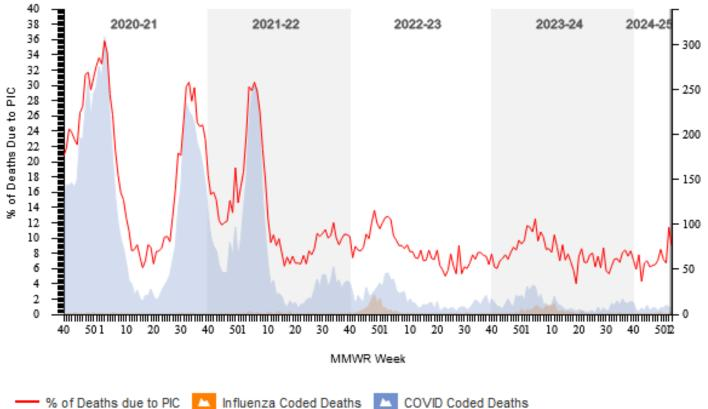


Source: https://covid.cdc.gov/covid-data-tracker/#maps_percent-covid-deaths

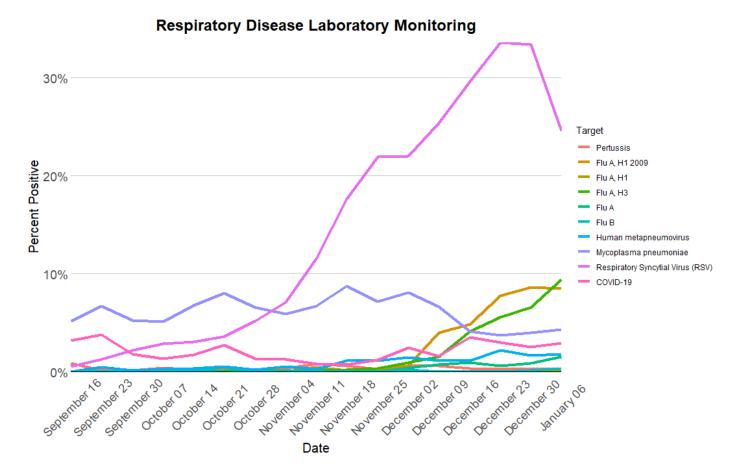


Pneumonia, Influenza and COVID-19 (PIC) Mortality from the National Center for Health Statistics Mortality Surveillance System Data as of Jan 16, 2025, National Data

Pneumonia, Influenza and COVID-19 (PIC) Mortality from the National Center for Health Statistics Mortality Surveillance System Data as of Jan 16, 2025, Arkansas Data



Respiratory Diseases Trend in Children seen at Arkansas Children's Hospitals



The figure above shows the trends over time in percent positivity for certain respiratory diseases in children seen at Arkansas Children's Hospital located in Little Rock and Arkansas Children's Northwest in Springdale as well as the Arkansas Children's clinics located around the state. Percent positivity is defined as the total number of positive tests for a particular respiratory disease divided by the total number of tests done for that same disease multiplied by 100. The figure shows that positivity for RSV began increasing sharply in October and is currently about 25%. Mycoplasma pneumoniae, Influenza, COVID, Pertussis and Human metapneumovirus vary in their test positivity, but all still below 10%.